

# Leadership Vital Signs Emotional Intelligence for Performance

Report prepared for: Demo Participant

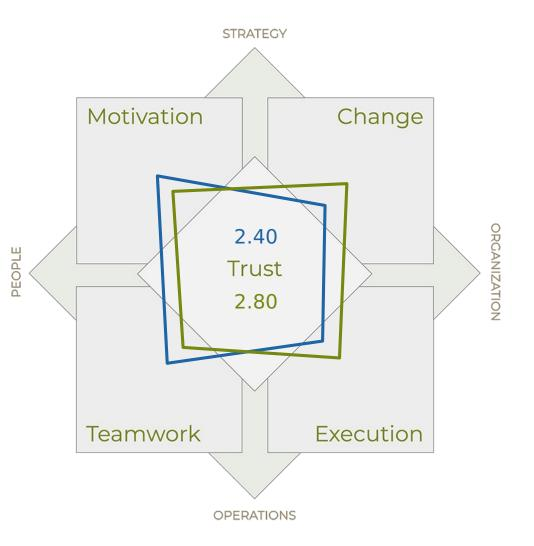
2 March 2022

# **Executive Summary**

LVS – Leadership Vital Signs – is a multi-rater assessment providing focused feedback about your leadership and comparisons between your and others' perceptions. In this context, "leadership" is defined by the five components shown in green on this graph.

The blue line shows your self-perception scores; the green shows others' perception. A line closer to the outside of the graph represents a higher score. Trust scores are shown in the central Trust diamond.

This data is shown in a bar graph on the following page.





# **Feedback Summary**



This chart provides a summary of your feedback.

The blue (top) bars show your selfassessment. The green bars show how all others rated you in each area.

The diamonds on the bar graph represent targets for high performance; there are 3 colors: A green diamond means that in this area, your raters perceive that you in the top 25% of performers. A **white** diamond means your raters evaluated you in the average range of performance. A red diamond means your raters see this as an area of concern or risk.



# CONTENTS

Section 1: Introduction	5
Section 2: The Vital Signs Model	6
Action:	8
Balancing the Dimensions	8
Section 3: The Drivers in Detail	9
1. Motivation	10
2. Teamwork	11
3. Execution	12
4. Change	13
5. Trust	14
Section 4: Outcomes	15
Section 5: Numeric Data	17
Largest Gaps	19
Analysis of Responses	21
Section 6: Comments	23
Examples	23
Stop, Start, Continue	57
Section 7: Conclusions	50



## **Section 1: Introduction**

Why should anyone follow you as a leader?

What results are you adding - not as someone who "does a job" but as someone who enables greater performance from others?

An effective leader must be able to set a context where people can excel – this requires balancing organizational and individual needs, strategy and operations. Great leaders have a remarkable mix of vision and practical skill; they have unique insight, but perhaps even more important: They facilitate others to be effective at something worthwhile.

So how are you performing now as a leader? What are your strengths and weaknesses, and what will you do about those? One of the biggest challenges leaders face is getting quality feedback so they know how they're doing. This tool can provide that.

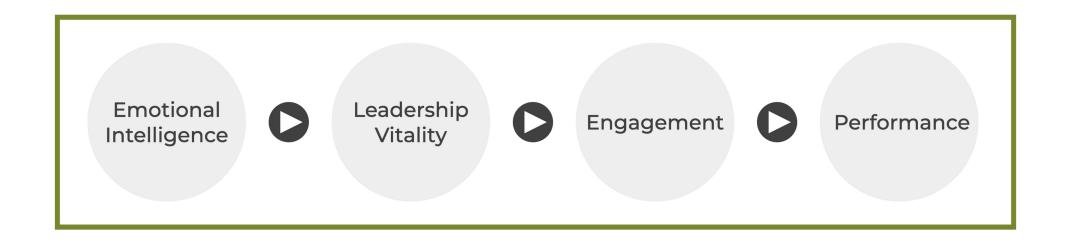
The Leadership Vital Signs returns feedback on your leadership performance. You'll be able to compare your self-impression with input from others. Neither is the "whole truth," but both are accurate: This data reflects your real perceptions and others' real perceptions. These are people who see you on a regular basis; their feedback tells you how you are coming across. The goal is insight that will increase your leadership effectiveness.

"Your foremost job as a leader is to take care of your own emotional energy and then help orchestrate the energy of those around you." - Peter Drucker



# Section 2: The Vital Signs Model

The Vital Signs Model defines five key drivers of effective leadership that lead to four critical outcomes – that lead to sustainable performance:



The model is shown graphically on the next page.







As you saw in the executive summary, the drivers are organized into four domains with trust at the center. An effective leader will be strong and balanced across these dimensions:

Strategy: Creating a vision of change and enrolling people in that direction.	<b>Operations:</b> Focusing the team to execute effectively.
<b>People:</b> Building a cohesive team and enabling them to excel.	Organization: Maintaining focus and adaptability to pursue operational needs.

#### **Action:**

Consider your feedback so far.

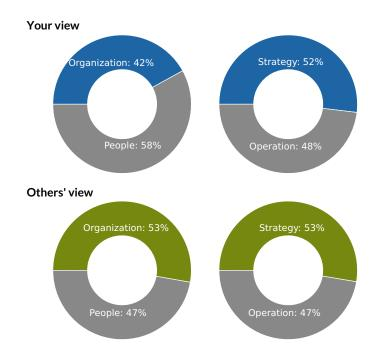
How balanced is your profile?

In these four domains...

Rated By	Highest	Lowest
Self	Motivation	Execution
Others	Change	Teamwork

Is this generally true of you as a leader? What's the implication?

# **Balancing the Dimensions**





# **Section 3:** The Drivers in Detail

On the following pages you find definitions of each of the five drivers and the numerical feedback you received.

In each graph you will see your self-evaluation, a category called "All Other" which includes everyone who provided feedback. "All Others" is then further broken down by group depending on the responses (these categories are defined on the project setup, and, in order to maintain anonymity, all groups must have at least three people responding in order to appear as a separate bar. The "Supervisor" category is exempt from the three-person minimum).

Your "All Other" feedback includes these subgroups:

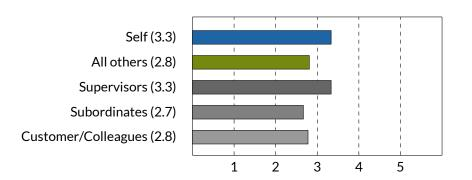
Categories	Number of raters
Subordinates	3
Colleagues	2
Supervisors	1
Customers	1

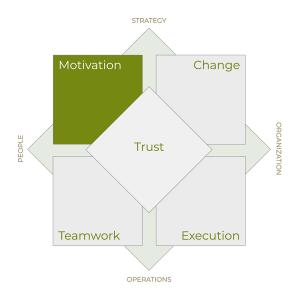


### 1. Motivation

Definition: "Motivation is the source of energy to overcome challenges, pursue a goal, or maintain commitment."

Many studies say - and common opinion agrees - that leadership creates value. However, leaders don't create the results themselves. In fact, in checking all the variables, only 10-20% of an organization's success can be directly attributed to the leader's efforts. While that's significant, it's clear that the subordinates represent the real "human capital" - it is the remaining 80-90% that generates the success. So the leader's contribution isn't so much from direct action, but from understanding and engaging others. This requires building a shared sense of purpose and direction, setting mutual expectations, and setting up each person for success.





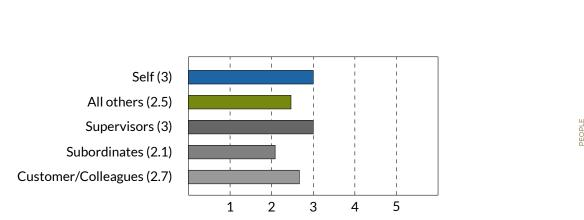


#### 2. Teamwork

Definition: "Teamwork is collaborating to pursue a goal; it requires a sense of shared purpose and belonging."

Imagine a group of musicians, each playing something a bit different. Now consider the conductor coordinating these diverse forces so that together something new is created. Like that orchestra, teams are plural, complex and delicate. Simultaneously individuals are moving in their own ways, yet with coordination and integration there is a powerful synergy.

The leader's job is to create the conditions where the efforts of talented individuals are multiplied by belonging to a team. This requires a process of enrolling people in a shared direction and supporting each person to participate to the best of his/her ability. It requires making visible what it is frequently hidden, facilitating the flow of information, articulating different points of view and regularly providing feedback about what is and isn't working.



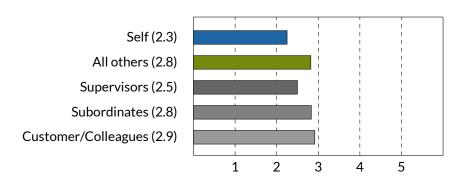


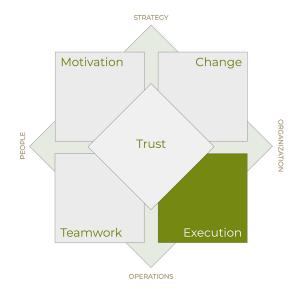


#### **3. Execution**

Definition: "Execution is the ability to achieve strategic results by implementing specific steps that work."

Even a great strategy isn't enough. Operational success comes from turning the plan into reality. Effective leaders have enough of a plan to create clarity and they break it down into actionable, specific steps that work. Then they check progress, monitoring the delivery of these elements and circling back to ensure key milestones stay on track. This requires attention to detail, open communication, accountability, and the ability to see not just the overall vision, but how small actions will move toward that outcome.



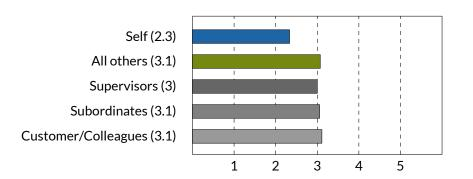


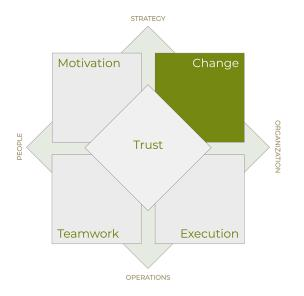


#### 4. Change

Definition: "Change leadership is the ability to keep the team innovating and adapting to succeed in a continuously changing environment."

Change is mainly a process of learning: it means discovering new approaches, new systems, new ways of interacting. As organizational needs evolve, so must the players and effective leaders have the awareness and skill to manage this dynamic process. To activate a change process we need to start with ourselves; the way we think, feel, and act ripple outward creating either resistance or engagement. An effective change leader maintains realistic optimism, takes the challenges as opportunities, and maintains an ongoing dialogue about the purpose and process of change.







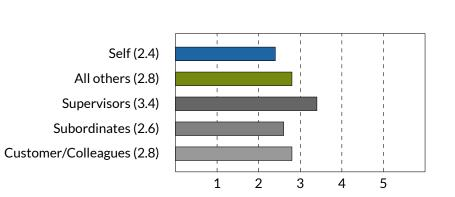
#### 5. Trust

Definition: "Trust is a feeling of confidence and surety - a trustworthy leader is someone who others will rely upon."

Leadership isn't something that one can buy or make by oneself; by definition a leader requires the consent of followers. The quality of that relationship can be measured by trust; it is the benchmark or foundation of an effective working relationship.

Leaders who generate trust facilitate others to take positive risks - risks to fully commit, to be forthcoming and honest, to stretch, to be open to change, and to grow. Followers listen to a trusted leader, they believe in her/his words so they don't waste time in petty disagreement and power struggle.

Trustworthy leaders keep promises, both those spoken and unspoken. Trust grows when leaders are competent, consistent, committed, and caring.

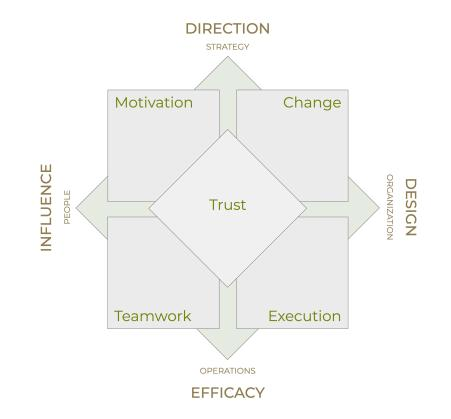






# **Section 4: Outcomes**

Research with the Vital Signs model finds that the five drivers outlined above have a strong effect on certain critical performance outcomes, one per dimension. These outcomes are assessed with specific questions in the LVS survey.



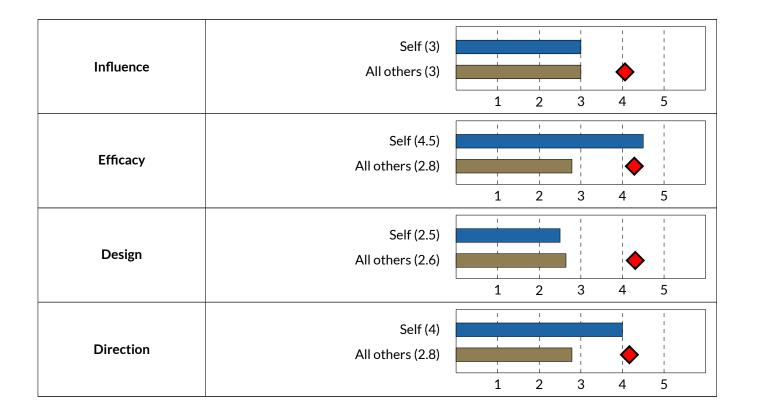


*Influence*: building strong relationships to enroll people.

*Efficacy*: generating useful results.

Design: managing a smooth workflow with and through people.

Direction: setting a viable, powerful vision.



This chart provides a summary of your outcomes feedback.

The blue (top) bars show your selfassessment. The brown bars show how all others rated you in each area.

The diamonds on the bar graph represent targets for high performance there are 3 colors: A green diamond means that in this area, your raters perceive that you in the top 25% of performers. A **white** diamond means your raters evaluated you in the average range of performance. A **red** diamond means your raters see this as an area of concern or risk.

# Section 5: Numeric Data

This table is a summary of the data; it contains the scores explained on the previous pages, now summarized into a single table.

Raters	Motivation	Teamwork	Execution	Change	Trust
Self	3.33	3	2.25	2.33	2.40
All others	2.81	2.46	2.82	3.07	2.80
Supervisors	3.33	3.00	2.50	3.00	3.40
Subordinates	2.67	2.08	2.83	3.06	2.60
Customer/Colleagues	2.78	2.67	2.92	3.11	2.80



Raters	Influence	Efficacy	Design	Direction
Self	3	4.50	2.50	4
All others	3.00	2.79	2.64	2.79
Supervisors	3.00	1	1.50	3
Subordinates	3.22	2.83	2.50	2.00
Customer/Colleagues	2.78	3.33	3.17	3.50



#### Largest Gaps

This table shows the largest gaps (i.e., differences) between your self-perception and others' perception. For each there is space for you to consider the implications of this feedback.

#### Items where self-assessment is higher:

Item	Self	All others
24. They help people utilize their strengths	5	2.71
What can you learn from this data?		
10. They are a genuine and sincere person	4	2.14
What can you learn from this data?		
3. They are good at encouraging the flow of information	4	2.43
What can you learn from this data?		
1. They are genuinely appreciative	4	3.29
What can you learn from this data?		

#### Items where others' evaluation is higher:

Item	Self	All others
22. They convincingly explain the reasons behind change	1	3.57
What can you learn from this data?		
5. If they make a promise, they keep it	1	3.43
What can you learn from this data?		
19. They have excellent relationship skills	1	2.43
What can you learn from this data?		
25. As a change process closes, they reflect about the results of change with me and others	2	3.29
What can you learn from this data?	· · · · ·	,



# **Analysis of Responses**

This table shows how many people rated you a 1, 2, 3, 4, or 5 for each time. On the right you see the average score of all others' evaluations. Your self-evaluation is highlighted in blue.

Item	1	2	3	4	5	Average
1. They are genuinely appreciative	1	2	0	2	2	3.29
2. They translate strategic goals into practical action steps	1	0	3	2	1	3.29
3. They are good at encouraging the flow of information	1	2	4	0	0	2.43
4. They can help people perceive change as an opportunity	2	1	1	2	1	2.86
5. If they make a promise, they keep it	0	2	2	1	2	3.43
6. Everyday they commit to create positive workplace interactions with others	1	2	0	3	1	3.14
7. They delegate effectively	2	1	0	2	2	3.14
8. They place high value on teamwork	3	0	2	1	1	2.57
9. They push for innovation	1	3	1	2	0	2.57
10. They are a genuine and sincere person	3	2	1	0	1	2.14
11. They value different perspectives	2	1	2	0	2	2.86
12. They stay on top of projects by actively monitoring progress	5	1	1	0	0	1.43
13. They facilitate connection between people	2	2	2	1	0	2.29
14. They involve people in change processes	0	1	3	2	1	3.43
15. They are a skilled professional	1	2	0	3	1	3.14
16. They clarify expectations	1	3	1	2	0	2.57



Item	1	2	3	4	5	Average
17. They meet deadlines	0	2	2	1	2	3.43
18. They inspire confidence	2	2	1	0	2	2.71
19. They have excellent relationship skills	1	4	0	2	0	2.43
20. They are very attentive to my needs	3	1	2	0	1	2.29
21. They encourage me to give and receive feedback	2	3	0	0	2	2.57
22. They convincingly explain the reasons behind change	1	1	1	1	3	3.57
23. They build trust	2	1	1	2	1	2.86
24. They help people utilize their strengths	2	2	0	2	1	2.71
25. As a change process closes, they reflect about the results of change with me and others	1	2	0	2	2	3.29
26. They are inspiring	1	1	1	2	2	3.43
27. I go along with their ideas	1	2	2	0	2	3.00
28. They work with me to get important work accomplished	2	1	1	1	2	3.00
29. They achieve positive results	3	1	0	2	1	2.57
30. They stay actively involved in important projects	1	0	4	1	1	3.14
31. They plan projects systemically, balancing the various needs (priorities, people's skills and	3	1	2	1	0	2.14
needs, finances, organizational culture, etc.)						
32. They are focused on long term goals	2	1	0	1	3	3.29
33. They bring me into the vision	4	0	1	1	1	2.29
34. I listen to them	2	2	1	1	1	2.57



# **Section 6: Comments**

# **Examples**

The LVS survey invites people to give examples to substantiate their responses. Any comments you entered are highlighted in blue.

1. They are genuinely appreciative	This is a sample comment
	This is a sample comment



2. They translate strategic goals into practical ac- tion steps	This is a sample comment
	This is a sample comment



This is a sample comment
This is a sample comment



This is a sample comment
This is a sample comment
This is a sample comment This is a sample comment



5. If they make a promise, they keep it	This is a sample comment
	This is a sample comment



6. Everyday they commit to create positive work- place interactions with others	This is a sample comment
,	This is a sample comment
	This is a sample comment



7. They delegate effectively	This is a sample comment
	This is a sample comment



8. They place high value on teamwork	This is a sample comment
	This is a sample comment



9. They push for innovation	This is a sample comment
	This is a sample comment



10. They are a genuine and sincere person	This is a sample comment
	This is a sample comment



11. They value different perspectives	This is a sample comment
	This is a sample comment



12. They stay on top of projects by actively moni- toring progress	This is a sample comment
	This is a sample comment



13. They facilitate connection between people	This is a sample comment
	This is a sample comment



14. They involve people in change processes	This is a sample comment
	This is a sample comment



This is a sample comment
This is a sample comment



16. They clarify expectations	This is a sample comment
	This is a sample comment



17. They meet deadlines	This is a sample comment
	This is a sample comment



18. They inspire confidence	This is a sample comment
	This is a sample comment



19. They have excellent relationship skills	This is a sample comment
	This is a sample comment



20. They are very attentive to my needs	This is a sample comment
	This is a sample comment



21. They encourage me to give and receive feed-	This is a sample comment
back	This is a sample comment
	This is a sample comment



This is a sample comment
This is a sample comment
This is a sample comment
This is a sample comment
This is a sample comment
This is a sample comment
This is a sample comment



23. They build trust	This is a sample comment
	This is a sample comment



24. They help people utilize their strengths	This is a sample comment
	This is a sample comment



25. As a change process closes, they reflect about the results of change with me and others	This is a sample comment
	This is a sample comment



26. They are inspiring	This is a sample comment
	This is a sample comment



27. I go along with their ideas	This is a sample comment
	This is a sample comment



28. They work with me to get important work ac- complished	This is a sample comment
	This is a sample comment



29. They achieve positive results	This is a sample comment
	This is a sample comment



30. They stay actively involved in important projects	This is a sample comment
	This is a sample comment



31. They plan projects systemically, balancing the various needs (priorities, people's skills and needs,	This is a sample comment
finances, organizational culture, etc.)	This is a sample comment
	This is a sample comment



32. They are focused on long term goals	This is a sample comment
	This is a sample comment



33. They bring me into the vision	This is a sample comment
	This is a sample comment



34. I listen to them	This is a sample comment
	This is a sample comment



## Stop, Start, Continue

At the end, the questionnaire asks four open-ended questions. Responses are below; your responses (if you gave any) are highlighted in blue.

### START - What would you like Demo to start to do (or do more)?

- This is a sample comment

STOP - What would you like Demo to stop doing (or do less)?

- This is a sample comment



- This is a sample comment
- This is a sample comment

CONTINUE - What would you like Demo to continue (that is working well)?

- This is a sample comment

#### Do you have other feedback about Demo's leadership?

- This is a sample comment



- This is a sample comment
- This is a sample comment

# **Section 7: Conclusions**

# Reflections

Answer these questions to get the most value from your report.

What are some "common themes" you can identify from the feedback?

There may be some feedback that is not particularly useful to you, or that you reject. There is probably some that you accept and see as important. What are the 2-3 most important areas for you to work on?

What are your key strengths that have been confirmed or emphasized in the report?

Is there one area of the LVS model that would be valuable for you to work on? Which? What benefit would you get from working on that?



### **Action Plan**

What are your next steps in your leadership development?

Objectives	Benefits	Action Steps
What is one key objective?	What are the benefits of achieving this?	What are some key steps to reaching the objective?
1		
2		
3		



# Conclusions

A few key points...

- The Leadership Vital Signs Report provides feedback and information that you can consider. Some of the feedback will be invaluable, some will be unimportant. If you are defensive or closed, it will be hard to tell which is which! So approach this information with curiosity and openness. What gems can you find here?
- The quality of the feedback will depend on many factors, such as the current workplace environment, how well the raters know you, how much trust they had in the anonymity of this feedback or a perceived risk in being honest, how much time they took to reflect deeply, etc.
- The five drivers in the Vital Signs model are powerful. Research and experience shows us these areas make a significant difference in a leader's effectiveness and also in quality of life.
- The current scores are not permanent. If you choose to work on any area, you can change your interactions and change the scores.
- Don't forget your strengths. Often receiving this kind of feedback, leaders will focus on the criticisms or lowest scores. But focusing on strengths usually produces more and faster results. What is one of your strengths revealed in the feedback? How can you leverage it?

Congratulations on your commitment to growing as a leader, we hope the LVS has been valuable for you.

- The Six Seconds' Team



The Vital Signs Assessments:

- LVS Leadership Vital Signs: Insight on leadership effectiveness.
- TVS Team Vital Signs: Identify opportunities and obstacles for optimal group performance.
- **OVS** Organizational Vital Signs: Measure key indicators of organizational climate across the enterprise.

The Vital Signs toolkit is published by Six Seconds.

Six Seconds provides consulting, training, education, and tools supporting people to create positive change - in organizations, schools, families, and communities around the globe.

www.6seconds.org